### Draka UC

## **Draka UC Connectivity**

**Universal Cabling System** 

# Draka Cat6a 1U/19" 24Port Flat Modular - Angled Keystone Panel For Screened and Unscreened systems

Part Number – YPPBP03852



#### Overview

- Plastic Free Eco-Packaging Pack of 1
- o Supplied with Cage nuts/Screws & Nylon ties
- o Metal Cable Management Support Bar
- o Earth/Grounding cable included
- Fast fit rear cable management
- Screened and Unscreened Keystone jacks available

#### **Product Description**

Draka Flat Modular Angled Keystone Patch Panels are designed for use with Draka Cat6a STP/UTP keystone jacks. Each panel is supplied with a rear metal cable management support bar to provide a solid and strong support to relieve cable stresses. The panel has screen printed port numbers. The modular panel features a nickel-plated plate to provide grounding continuity between STP connectors and panel. For standards compliance to BS EN 50310 and BS EN 50174-1, the panel is provided with an earth grounding cable pre-connected, to enable quick bonding/grounding within your telecommunications rack/enclosure.

### **Product Specification**

Suitable for number of outlets / modules	24
Category	Cat6A
Keystone Orientation	Angled
Number of rack units	1U
Panel material	SPCC
Colour	Black

© PRYSMIAN GROUP 2020, All Rights Reserved

All sizes and values without tolerances are reference values. Specifications are for product as supplied by Prysmian: any modification or alteration afterwards of product may give different result.

The information contained within this document must not be copied, reprinted or reproduced in any form, either wholly or in part, without the written consent of Prysmian. The information is believed to be correct at the time of issue. Prysmian reserves the right to amend this specification without prior notice. This specification is not contractually valid unless specifically authorised by Prysmian.



### Draka UC

# **Draka UC Connectivity**

#### **Universal Cabling System**

Mounting type	19inch mounting
Height	44.45mm
Width	482.6mm
Depth	125.55mm with Management bar installed

### **Standards Complied**

Electronic Industries Association standard for horizontal spacing, vertical hole spacing, rack opening and front panel width
Mechanical structures for electronic equipment - Dimensions of mechanical structures of the 482,6 mm (19 in) series - Part 3-100: Basic dimensions of front panels, subracks, chassis, racks and cabinets
Telecommunications bonding networks for buildings and other structures
Connectors for electronic equipment - Part 7: Detail specification for 8-way, unshielded, free and fixed connectors
Restriction of Hazardous Substances Directive 2011/65/EU & 2015/863/EU
Regulation (EC) No 1907/2006 - Registration, Evaluation, Authorisation and Restriction of Chemicals EC1907/2006

The information contained within this document must not be copied, reprinted or reproduced in any form, either wholly or in part, without the written consent of Prysmian. The information is believed to be correct at the time of issue. Prysmian reserves the right to amend this specification without prior notice. This specification is not contractually valid unless specifically authorised by Prysmian.



<sup>©</sup> PRYSMIAN GROUP 2020, All Rights Reserved

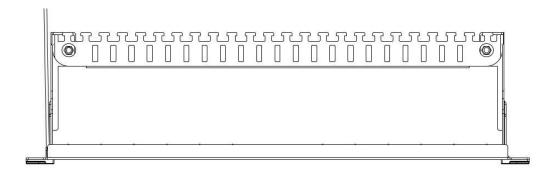
All sizes and values without tolerances are reference values. Specifications are for product as supplied by Prysmian: any modification or alteration afterwards of product may give different result.

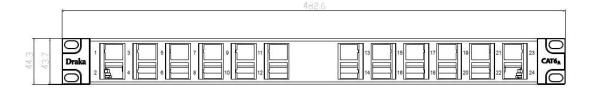
### Draka UC

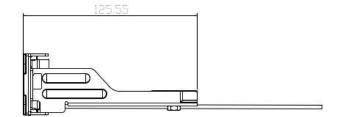
# **Draka UC Connectivity**

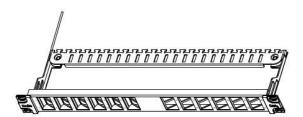
**Universal Cabling System** 

### **Product Drawings**









© PRYSMIAN GROUP 2020, All Rights Reserved

All sizes and values without tolerances are reference values. Specifications are for product as supplied by Prysmian: any modification or alteration afterwards of product may give different result.

The information contained within this document must not be copied, reprinted or reproduced in any form, either wholly or in part, without the written consent of Prysmian. The information is believed to be correct at the time of issue. Prysmian reserves the right to amend this specification without prior notice. This specification is not contractually valid unless specifically authorised by Prysmian.

